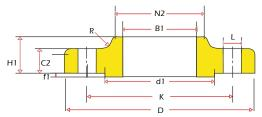
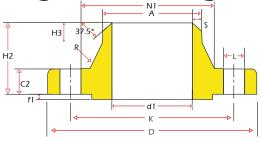
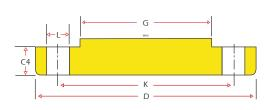


Forged Steel Flanges

Carbon Steel • Stainless Steel • Special Alloys







40 BAR Acc. to EN 1092-1

TYPE 12
SLIP-ON FLANGES

TYPE 11
WELD NECK FLANGES

TYPE 05
BLIND FLANGES

| Nominal Pipe Size | Outside Diameter | Pitch Circle Diameter | Size of Bolts | No. of Holes | Flange Thickness | | Length of Flanges | | | Corner Radius | Outside Diameter of Neck | Neck Diameter | | Diameter of Shoulder | | Raised Face Thickness | Neck Thickness |
|----------------------|---------------------|-----------------------------|------------------|-----------------|------------------|----|-------------------|---------|---------|------------------|--------------------------------|---------------|---------|-------------------------|-----|-----------------------------|-------------------|
| | | | | | Flange Type | | | | | | | | | | | | |
| | | | | | 11 & 12 | 05 | 11, 12 & 05 | 11 & 12 | 11 & 12 | 11, 12 & 05 | 11 | 11 & 12 | 11 & 12 | 11 | 05 | 11, 12 & 05 | 11 |
| NPS | D | К | | | C2 | C4 | Н1 | H2 | НЗ | R | Α | N1 | N2 | d1 | G | f1 | S |
| 15 | 95 | 65 | M12 | 4 | 16 | 16 | 22 | 38 | 6 | 4 | 21.3 | 32 | 35 | 45 | - | 2 | 2.0 |
| 20 | 105 | 75 | M12 | 4 | 16 | 18 | 26 | 40 | 6 | 4 | 26.9 | 40 | 45 | 58 | - | 2 | 2.3 |
| 25 | 115 | 85 | M12 | 4 | 18 | 18 | 28 | 40 | 6 | 4 | 33.7 | 46 | 52 | 68 | - | 2 | 2.6 |
| 32 | 140 | 100 | M16 | 4 | 18 | 18 | 30 | 42 | 6 | 6 | 42.4 | 56 | 60 | 78 | - | 2 | 2.6 |
| 40 | 150 | 110 | M16 | 4 | 18 | 18 | 32 | 45 | 7 | 6 | 48.3 | 64 | 70 | 88 | - | 2 | 2.6 |
| 50 | 165 | 125 | M16 | 4 | 20 | 20 | 34 | 48 | 8 | 6 | 60.3 | 75 | 84 | 102 | - | 2 | 2.9 |
| 65 | 185 | 145 | M16 | 8 | 22 | 22 | 38 | 52 | 10 | 6 | *76.1 | 90 | 104 | 122 | 55 | 2 | 2.9 |
| 80 | 200 | 160 | M16 | 8 | 24 | 24 | 40 | 58 | 12 | 8 | 88.9 | 105 | 118 | 138 | 70 | 2 | 3.2 |
| 100 | 235 | 190 | M20 | 8 | 24 | 24 | 44 | 65 | 12 | 8 | 114.3 | 134 | 145 | 162 | 90 | 2 | 3.6 |
| 125 | 270 | 220 | M24 | 8 | 26 | 26 | 48 | 68 | 12 | 8 | *139.7 | 162 | 170 | 188 | 115 | 2 | 4.2 |
| 150 | 300 | 250 | M24 | 8 | 28 | 28 | 52 | 75 | 12 | 10 | *168.3 | 192 | 200 | 218 | 140 | 2 | 4.5 |
| 200 | 375 | 320 | M27 | 12 | 34 | 36 | 52 | 88 | 16 | 10 | 219.1 | 244 | 260 | 285 | 190 | 2 | 6.3 |
| 250 | 450 | 385 | M30 | 12 | 38 | 38 | 60 | 105 | 18 | 12 | 273.0 | 306 | 312 | 345 | 235 | 2 | 7.1 |
| 300 | 515 | 450 | M30 | 16 | 42 | 42 | 67 | 115 | 18 | 12 | 323.9 | 362 | 380 | 410 | 285 | 2 | 8.0 |
| 350 | 580 | 510 | М33 | 16 | 46 | 46 | 72 | 125 | 20 | 12 | 355.6 | 408 | 424 | 465 | 330 | 2 | 8.8 |
| 400 | 660 | 585 | M36 | 16 | 50 | 50 | 78 | 135 | 20 | 12 | 406.4 | 462 | 478 | 535 | 380 | 2 | 11.0 |
| 450 | 685 | 610 | M36 | 20 | 57 | 57 | 84 | 135 | 20 | 12 | 457.0 | 500 | 522 | 560 | 425 | 2 | 12.5 |
| 500 | 755 | 670 | M39 | 20 | 57 | 57 | 90 | 140 | 20 | 12 | 508.0 | 562 | 576 | 615 | 475 | 2 | 14.2 |
| 600 | 890 | 795 | M45 | 20 | 72 | 72 | 100 | 150 | 20 | 12 | 610.0 | 666 | 686 | 735 | 575 | 2 | 16.0 |

^{*} All dimensions in mm.

Other sizes available on request.

^{*} All weights indicated are approximate

^{*} The OD of the neck is suitable for ASTM A106 Piping

^{*} For BS Standards Piping dimensions shall be 65mm = 76.1mm, 125mm = 139.7mm, 150mm = 168.3mm